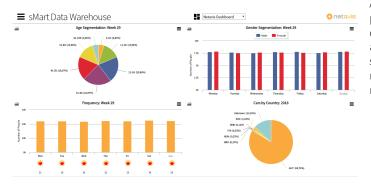


sMart Data Warehouse 1.2 Highlights

The open platform to visualize and contextualize vital in-store-analytics and additional business data

sMart DASHBOARDS

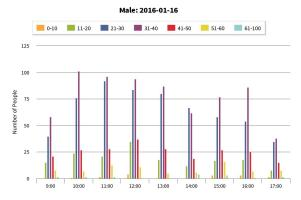
Key business information at a glance



Dashboards are the primary interface to your data in sMart Data Warehouse. It is easy to create individual dashboards to visualize the most relevant sets of information. By comparing metrics such as customer frequencies and customer segmentation (geographic via iCAT number plate recognition, demographic via iCAT Face Detection) across time periods or locations, each user is able to quickly understand and keep track of the performance indicators of his or her interest and accountability. Additional information such as weather data can also be included.

sMart DATA ANALYTICS

Versatile tool for business analysts



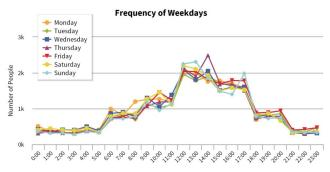
Data Analytics enables an in-depth look at all data stored in sMart Data Warehouse. Information about customer frequency, customer segmentation and more can easily be compared across timeframes or between different locations and specific queries will answer specific questions. sMart Data Warehouse can thereby provide detailed insights into turn in rates, staff planning efficiency, store layout optimizations, and other business topics to empower retail executives to make the best choices.

sMart REPORTS

Automatic PDF reports for key decision makers

All the data collected in sMart Data Warehouse can be compiled into password protected PDF reports which are regularly provided to key decision makers via e-mail. These reports are individually tailored and can be used to compare customer frequencies and customer segmentations across time (e.g. current month compared to last month) or between different locations (e.g. different branches of a retail chain).

Weekly Report Location A Weekly Week 19 (May 9, 2016 - May 15, 2016)



Period Comparison

Week	Frequency	Difference
Week 19 (2016-05-09 - 2016-05-15)	158 710	0%
Week 18 (2016-05-02 - 2016-05-08)	142 817	-10,01%

DEPLOYMENT OPTIONS

sMart Data Warehouse is available in two different options

sMart Data Warehouse is hosted on your organization's IT infrastructure. Due to incomparable compliance, sMart can run on the hardware of your choice. Upon request, sMart is even hosted on the same server that hosts the video management platform NETAVIS Observer with seamlessly integrated iCAT Video Analytics. This way, confidential data stays under tight control of a company's IT department.

sMart Data Warehouse as a Service is hosted in the cloud, whereby the data is regularly uploaded via a secure connection. Therefore, the customer can access the dashboard and the reports as well as carry out specific data analysis at any time and from anywhere, without having to care about the operation or maintenance of suitable server hardware and infrastructure.